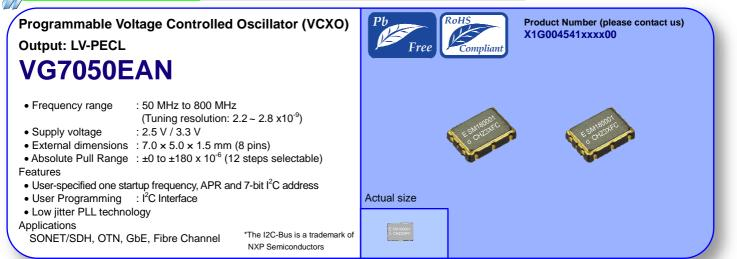
#### SEIKO EPSON CORPORATION



#### Specifications (characteristics)

Item Symbol		Specifications	Conditions / Remarks	
Output frequency range	fo	50 MHz to 800 MHz	It can be changed by I <sup>2</sup> C	
Supply voltage	V <sub>cc</sub>	D: 2.5 V ± 0.125 V, C: 3.3 V ± 0.33 V		
Storage temperature	T_stg	-55 °C to +125 °C	Store as bare product after packing	
Operating temperature	T_use	-40 °C to +85 °C		
Frequency tolerance *1	f_tol	$\pm 50 \times 10^{-6}$	Includes frequency aging (10 years)	
Current consumption	Icc	90 mA Max.	OE Active, L_ECL=50 Ω	
Disable current	مالم ا	40 mA Max.	OE Inactive, Output Standby: Hi-Z mode	
	I_dis	70 mA Max.	OE Inactive, Output Standby: Fix mode	
Absolute pull range	APR	$\pm 0$ to $\pm 180 \times 10^{-6}$	Vc = 1.65 V ± 1.35 V (Vcc = 3.3 V)	
Absolute puil lange	AFIN	±0 to ±180 x10 <sup>-6</sup>	Vc = 1.25 V ± 1.00 V (Vcc = 2.5 V)	
Control voltage tuning range	Vc	0 to Vcc		
Frequency change polarity	-	Positive slope		
Symmetry	SYM	45 % to 55 %	At outputs crossing point	
Output valta aa	V <sub>OH</sub>	Vcc-1.025 V Min.	DC ab are stariation	
Output voltage	V <sub>OL</sub>	Vcc-1.62 V Max.	DC characteristics	
Output load condition	L_ECL	50 Ω	Termination to Vcc - 2.0 V	
Input voltage	VIH	70% Vcc Min.	05.054 4004	
	VIL	30% Vcc Max.	OE, SDA and SCL	
Rise time / Fall time	tr/tf	400 ps Max.	Between 20% and 80% of (VOH-VOL)	
Start-up time	t_str	10 ms Max.	Time at minimum supply voltage to be 0 s	

\*1 Frequency tolerance includes initial frequency tolerance, temperature variation, supply voltage change, reflow drift and 10 years aging at +25 °C.

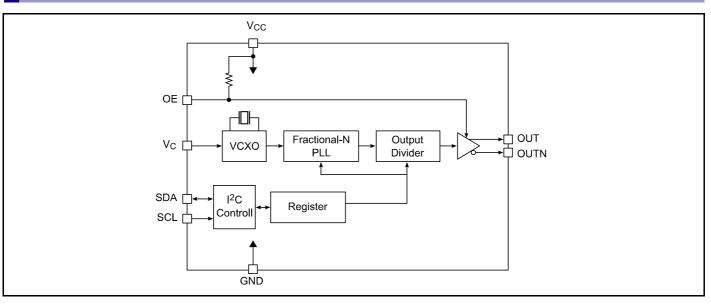
Product name	VG7050 EAN SM18xxxx C J G H P Z				
(Standard form)	0 2 3 4 5 6 7 8 9				
	①Model				
	②Output (E: LV-PECL)				
	③Parameter Designator (VG7050EAN: SM18xxxx)				
	④Supply voltage (C: 3.3 V Typ., D: 2.5 V Typ.)				
	(5) Frequency tolerance (J: $\pm 50 \times 10^{-6}$ )				
	⑥Operating temperature (G: -40 ~ +85℃)				
	⑦OE Function (H: Active High, L: Active Low)				
	③Output Standby Type (F: Fix (OUT="L", OUTN="H"), Z: High-Z)				

Phase Jitter								
	Offset Frequency	125.00 MHz	156.25 MHz	250.00 MHz	425.00 MHz	622.08 MHz	669.33 MHz	794.73 MHz
Phase jitter*2 Typ.	12 kHz to 20 MHz	0.30 ps	0.26 ps	0.26 ps	0.25 ps	0.26 ps	0.26 ps	0.26 ps
	20 kHz to 50 MHz	0.30 ps	0.27 ps	0.27 ps	0.26 ps	0.27 ps	0.27 ps	0.27 ps
	50 kHz to 80 MHz	0.29 ps	0.27 ps	0.27 ps	0.26 ps	0.27 ps	0.27 ps	0.27 ps

\*2 In order to achieve optimum jitter performance, it is recommended that the capacitor (0.1 µF + 10 µF) between V<sub>CC</sub> and GND pin should be placed as close to the V<sub>CC</sub> pin as possible.



#### Block diagram

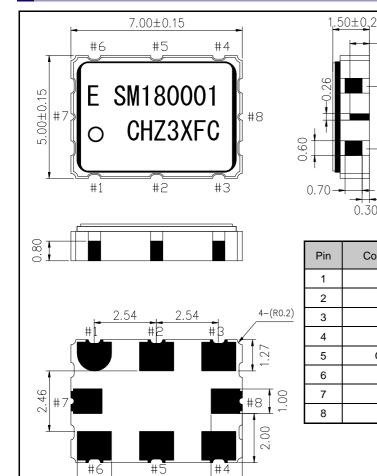


### OE Function / OE Standby Type

OE Function	OE Standby Type	Frequency output	Oscillator Stop		
		OE pin	OE pin	OUT,OUTN state	
H: High Active	Z: High-Z	"H" or "OPEN"	"L"	High Impedance	
L: Low Active	Z. High-Z	"L" or "OPEN"	"H"	Figh impedance	
H: High Active	F: Fix	"H" or "OPEN"	"L"	OUT="L", OUTN="H"	
L: Low Active	Г. ГК	"L" or "OPEN"	"H"	OOT = L, OOT = T	

#### External dimensions

1.40



1.27



0.80

54

N.

Connection

Vc

OE

GND

OUT

OUTN

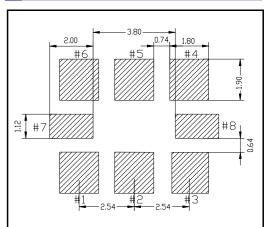
Vcc

SDA

SCL

0.30

#### Footprint (Recommended) (Unit: mm)



In order to achieve optimum jitter performance, it is recommended that the capacitor (0.1  $\mu F$  + 10  $\mu F)$  between VCC and GND pin should be placed as close to the VCC pin as possible.

CEOB2B晶振平台 -全球最专业的晶振在线采购查询平台http://www.crystal95.com

# PROMOTION OF ENVIRONMENTAL MANAGEMENT SYSTEM CONFORMING TO INTERNATIONAL STANDARDS

At Seiko Epson, all environmental initiatives operate under the Plan-Do-Check-Action (PDCA) cycle designed to achieve continuous improvements. The environmental management system (EMS) operates under the ISO 14001 environmental management standard.

All of our major manufacturing and non-manufacturing sites, in Japan and overseas, completed the acquisition of ISO 14001 certification.

WORKING FOR HIGH QUALITY

In order provide high quality and reliable products and services than meet customer needs,

Seiko Epson made early efforts towards obtaining ISO9000 series certification and has acquired ISO9001 for all business establishments in Japan and abroad. We have also acquired ISO/TS 16949 certification that is requested strongly by major automotive manufacturers as standard.

Explanation of the mark that are using it for the catalog

ISO 14000 is an international standard for environmental management that was established by the International Standards Organization in 1996 against the background of growing concern regarding global warming, destruction of the ozone layer, and global deforestation.

ISO/TS16949 is the international standard that added the sector-specific supplemental requirements for automotive industry based on ISO9001.

Pb Free	► Pb free.
RoHS	<ul> <li>Complies with EU RoHS directive.</li> <li>*About the products without the Pb-free mark.</li> <li>Contains Pb in products exempted by EU RoHS directive.</li> <li>(Contains Pb in sealing glass, high melting temperature type solder or other.)</li> </ul>
For Automotive	► Designed for automotive applications such as Car Multimedia, Body Electronics, Remote Keyless Entry etc.
Automotive Safety	► Designed for automotive applications related to driving safety (Engine Control Unit, Air Bag, ESC etc ).

## Notice

- This material is subject to change without notice.
- Any part of this material may not be reproduced or duplicated in any form or any means without the written permission of Seiko Epson.
  The information about applied circuitry, software, usage, etc. written in this material is intended for reference only. Seiko Epson does not assume any liability for the occurrence of infringing on any patent or copyright of a third party. This material does not authorize the licensing for any patent or intellectual copyrights.
- When exporting the products or technology described in this material, you should comply with the applicable export control laws and regulations and follow the procedures required by such laws and regulations.
- You are requested not to use the products (and any technical information furnished, if any) for the development and/or manufacture of
  weapon of mass destruction or for other military purposes. You are also requested that you would not make the products available to
  any third party who may use the products for such prohibited purposes.
- These products are intended for general use in electronic equipment. When using them in specific applications that require extremely high reliability, such as the applications stated below, you must obtain permission from Seiko Epson in advance.
   / Space equipment (artificial satellites, rockets, etc.) / Transportation vehicles and related (automobiles, aircraft, trains,
  - vessels, etc.) / Medical instruments to sustain life / Submarine transmitters / Power stations and related / Fire work equipment and security equipment / traffic control equipment / and others requiring equivalent reliability.
- · All brands or product names mentioned herein are trademarks and/or registered trademarks of their respective.

Seiko Epson Corporation

СЕОв2в晶振平台-全球最专业的晶振在线采购查询平台http://www.crystal95.com